

COMPANY PRESENTATION

1H – 2012 Result (Audited)

PT. ABM Investama Tbk

PT ABM Investama Tbk.

A member of Tiara Marga Trakindo Group www.abm-investama.com



Table of Contents

| Structure and Business Strategy | p.3 |
|---|------|
| Financial Overview | p.6 |
| Operational Highlights | |
| Sub: PT Reswara Minergi Hartama (Reswara) – Coal Production | p.19 |
| Sub: PT. Cipta Kridatama (CK) – Contract Mining Services | p.26 |
| Sub: PT. Sumberdaya Sewatama (SS) – Power Solutions | p.32 |
| Sub: PT.Sanggara Sarana Baja (SSB) – Engineering Services | p.37 |
| Sub: PT. Cipta Krida Bahari (CKB)- Integrated Logistic | p.39 |



ABM Investama A Member of Tiara Marga Trakindo Group

Tiara Marga Trakindo Group Structure PT Tiara Marga Trakindo Group (TMT) PT ABM PT Chandra PT Mahadana PT Trakindo Sakti Utama Dasha Utama PT. Chitra Paratama reswara MICHELIN PT Chakra Jawara **SEWATAMA** PT Tri Swardana SANGGAR SARANA BAJA

Overview of Tiara Marga Trakindo Group

- Established in 1970, Trakindo was founded by AHK Hamami
- Trakindo became the sole authorized dealer for Caterpillar in 1971 and now has more than 70 branches
- Over a 40 year period, Trakindo has developed into one of the largest national groups in Indonesia

Shareholder Value Addition

- Access to financial resources to support growth plans
- Timely market intelligence and access
- TMT refers customers and is itself and important customer to ABM



ABM's Five Strategic Business Units













Contract Mining Services

- Established 1997
- Fleet of 617 heavy equipment serving 10 customers as of June 30, 2012
- Backlog Overburden 678 million bcm and 46 million tons, as of June, 2012
- Employee: 3,749

Power Solutions

- Established 1992
- Approximately 887 gensets (965MW capacity) by June 2012
- Manages more than 70 diesel power generation projects in Indonesia
- Employee: 1,494

Coal Production

- Established 2010
- 7,703 hectares concession area under 4 IUPs
- Estimated coal reserves and resources of 221 and 561 million tons, respectively
- Employee: 299 (All)

Engineering Services

- Established 1977
- 10 engineering services workshops providing fabrication, remanufacturing, transport equipment and site services
- Customers mainly in mining, oil and gas, petrochemical and power sectors
- Employee: 2,757

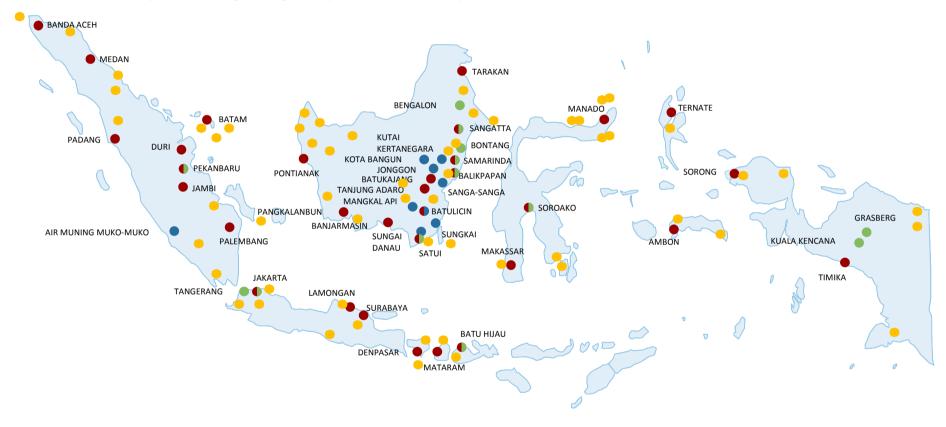
Integrated Logistics

- Established 2006
- Operates fleet of vessels, trucks, loaders and dry containers
- Provides coal logistics, freight forwarding and project logistics
- 35 branches and offices located throughout Indonesia
- Employee: 619 (All)



Appx: Comprehensive Footprint and Market Coverage in Indonesia

- Able to operate throughout the country; competitive advantage over competitors
- Difficult to replicate coverage strength and poses barriers to entry for new entrants



- CKB: Integrated Logistics Offices
- CK: Contract Mining Project Sites
- SSB: Engineering Services Main Operating Sites
- SS: Power Solutions Services



1H 2012 (Audited) Financial Highlights and Review



1H-2012 Revenue Increased 33.93% YoY

| Income Statement ABM Consol (in million USD) | 1H -2012 | 1H-2011 | FY 2011 |
|---|----------|---------|---------|
| Revenue | 430.398 | 321.350 | 753.835 |
| Gross Profit | 89.592 | 67.152 | 158.944 |
| GPM | 20,8% | 20,9% | 21,1% |
| Income From Operations | 37.704 | 32.957 | 82.416 |
| ОРМ | 8,7% | 10,2% | 10,9% |
| EBITDA | 87.489 | 64.004 | 124.926 |
| Ebitda Margin | 20,33% | 19,91% | 16,6% |
| Profit Before Tax | 19.422 | 27.645 | 60.673 |
| | 4,5% | 8,6% | 8,0% |
| Net Income (attribute to parent) | 13.722 | 20.622 | 55.138 |
| NPM | 3,2% | 6,4% | 7,3% |



Business Update 1H 2012

- Our June 30, 2012 Revenue is USD 430.4 mn or increased 33.93% compared to six month period in 2011 of USD 321.4 mn. Although the revenue increase, gross profit and operating margin both slightly decrease of 0,1% and 1,6% compared to six month period in 2011. Despite all the decreases, our EBITDA net profit went up 21,46% to USD 92,22 mn compared to USD 62,68 mn.
- Our Profit before tax decreased USD 8.2 mn due to the increase of Financial Charges and Forex loss.
- Forex Loss and August 29, 2012PT Sumberdaya Sewatama (Sewatama) announced 70 percent acquisition of independent power producer company PT Energi Alamraya Semesta (EAS). PT Pradipa Aryasatya, a Sewatama subsidiary for the acquisition worth of US\$7 million. EAS was established in 2008 as a coal-fired power plant (CFPP) with steam turbine in Aceh (northern Sumatra) to supply electricity to state-owned PLN and provide mine-mouth power to PT Media Djaya Bersama (MDB)

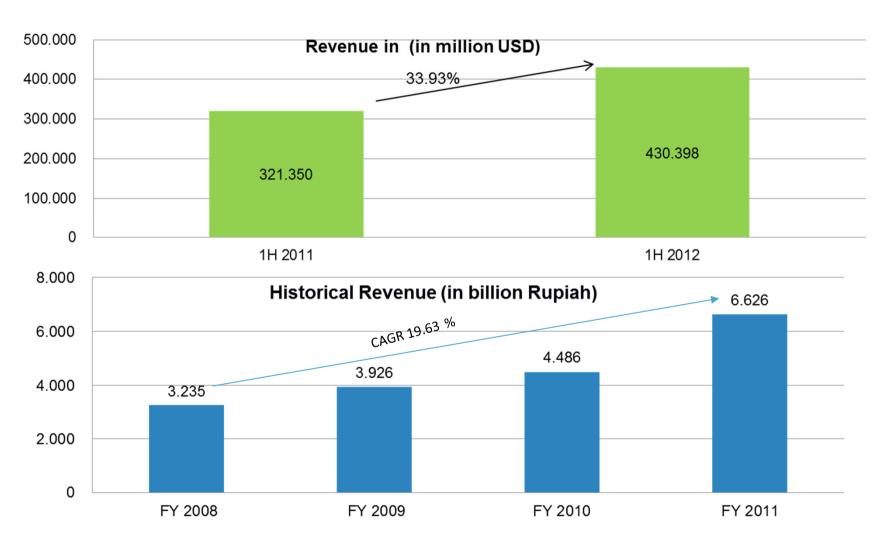


ABM Revised FY 2012 Guideline

| Subsidiaries Operation 's Indicator | Achievement FY 2011 | Achievement 1H 2012 | Previous Target FY 2012 | Revised Target FY 2012 |
|--------------------------------------|----------------------|------------------------|-------------------------|------------------------|
| CK Overburden Removal | 118mn bcm | 64.68 mn bcm | 144 mn bcm | 120 mn bcm |
| CK Rental Business Services | 10.6 mn tons Coal | 5,4 mn tons Coal | 18mn tons coal | 11 mn tons coal |
| Reswara – Coal sales & Production | 2.1 mn tons coal | 1.88 mn tons coal | 5.5mn tons coal | 4 mn tons coal |
| SS – Installed Electricity | 945MW | 965 MW | 1274 MW | 1036 MW |
| Capex Spending | USD112 mn | USD 161.9mn | USD 335 mn | USD 252 mn |



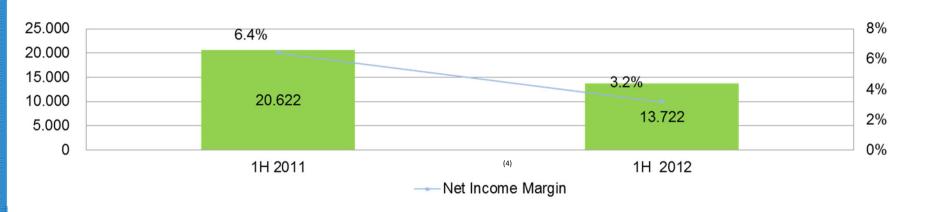
Revenue: Historical and 1H 2012





Net Income Margin

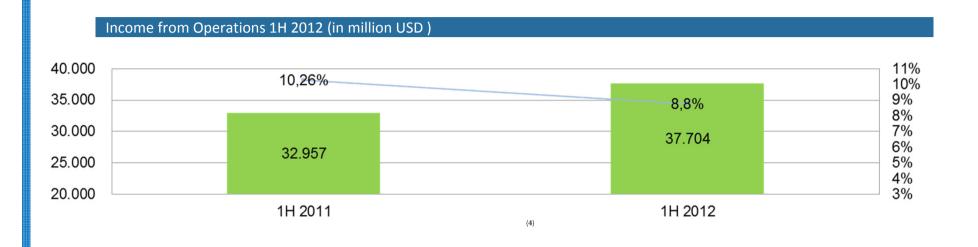
Net Income- 1H 2012 (in million USD)

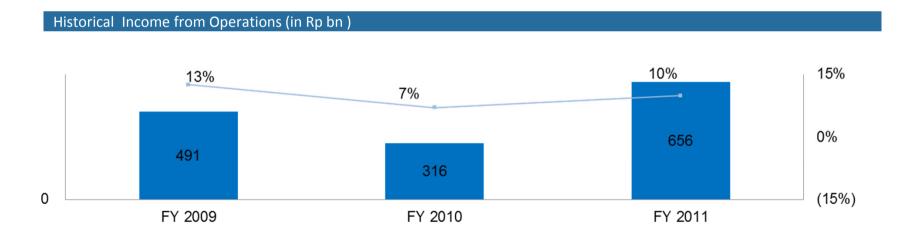


Historical Net Income- Year Ended Dec 31- IDR Bn



Income from Operations: Historical and 1H 2012



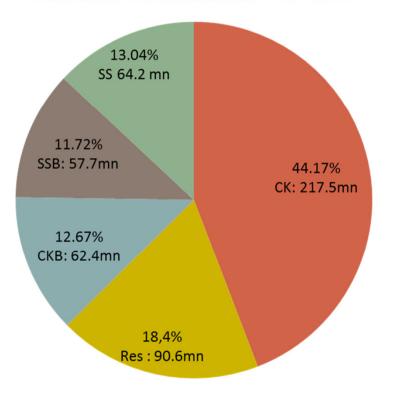


Balance Sheet & Key Ratios

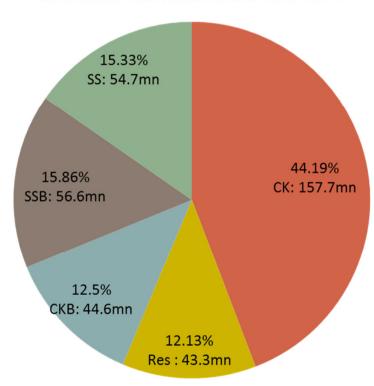
| Balance Sheet ABM Consol- (In million USD) | June 30, 2012 | June 30. 2011 |
|---|---------------|---------------|
| Total Asset | 1.236.863 | 860.743 |
| Cash & Cash Equivalent | 153.536 | 111.058 |
| Total Equity | 346.855 | 114.347 |
| Gross Debt | 663.104 | 445.683 |
| Net Debt | 510.610 | 335.679 |
| DER | 191% | 309% |
| Current Ratios | 1.25 | 1.02 |

Revenue Contribution from our Business Units (before elim)

Revenue Contribution 1H 2012



Revenue Contribution 1H 2011



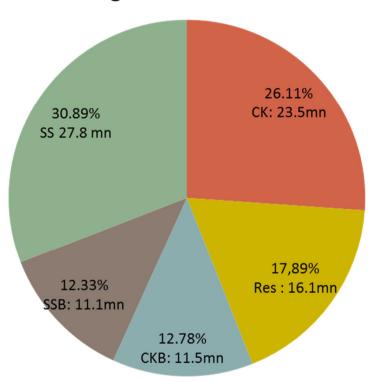
CK: Contract Mining SS: Power solution, Res: Coal Production, CKB: Integrated Logistic

SSB: Engineering Services

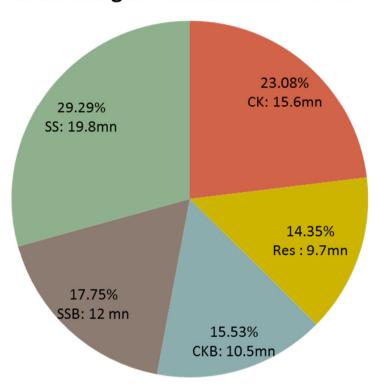


Gross Margin Contribution from our Business Units (before elim)

Gross Margin Contribution 1H 2012



Gross Margin Contribution 1H 2011

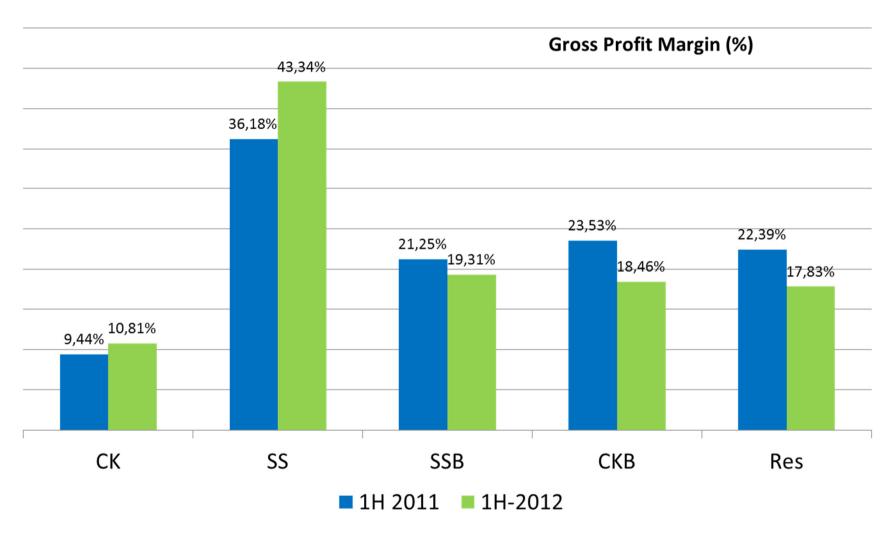


CK: Contract Mining SS: Power solution, Res: Coal Production, CKB: Integrated Logistic

SSB: Engineering Services

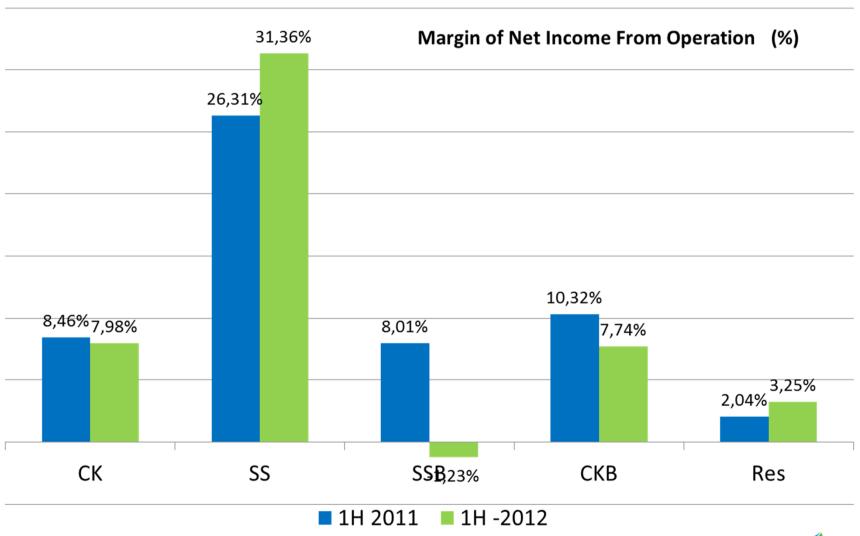


Gross Profit Margin Each Business Units





Margin of Net Income from Operation





Capital Expenditure in June 2012

| Capital Expenditure (in million USD) | June 30, 2012 |
|--------------------------------------|---------------|
| Machinery and Equipment | 153,9 |
| Building and Maintenance | 0.5 |
| Land | 1.8 |
| Infrastructure | 3 |
| Others | 2.7 |
| Total | 161.9 |

| Capital Expenditure per SBU (in million USD) | June 30, 2012 |
|--|---------------|
| Reswara | 12.3 |
| СК | 78.5 |
| SS | 41.5 |
| СКВ | 24.3 |
| SSB | 5.3 |
| TOTAL | 161.9 |

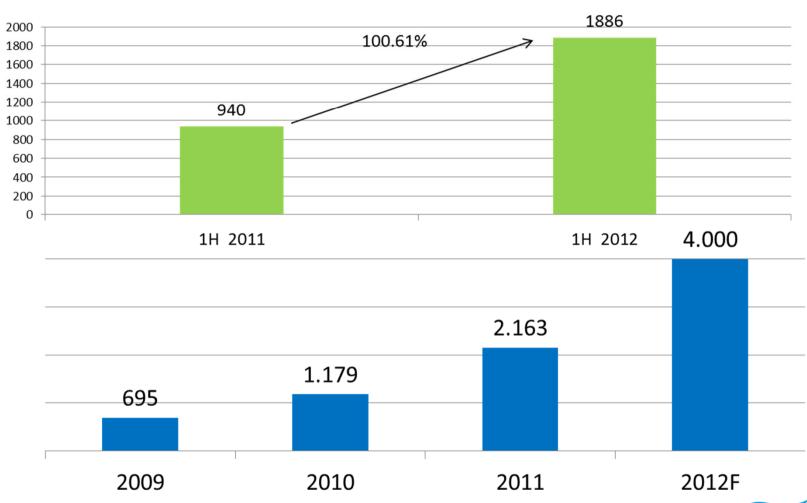


Reswara's Operational Highlights



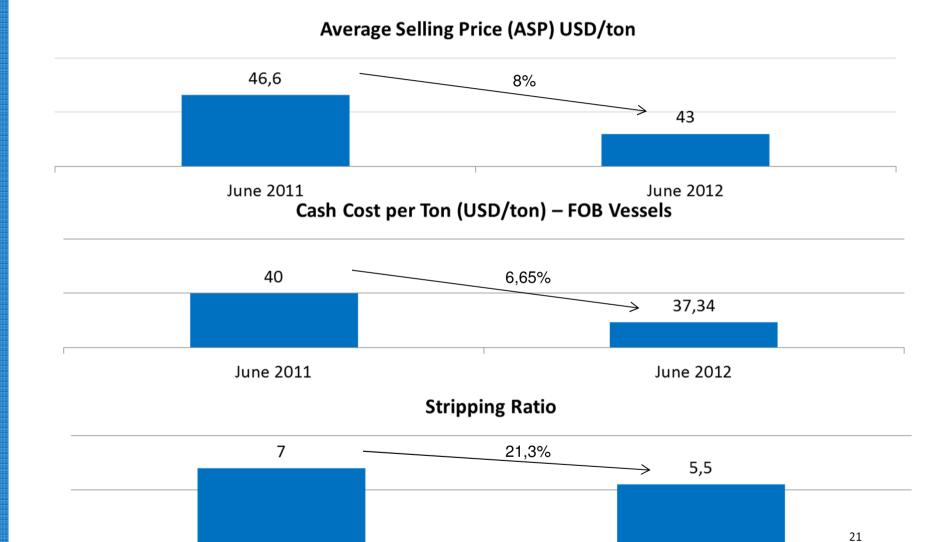
Sales and Production 1H 2012

Reswara Sales & Production (in thousand tons)



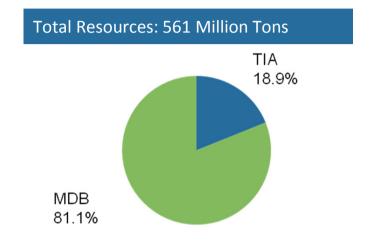
Average Selling Price (ASP), Cash Cost and Stripping Ratio

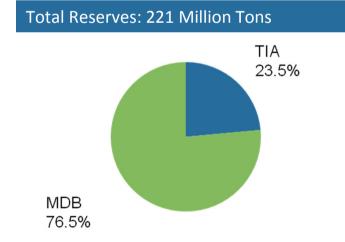
1H 2011



1H 2012

Coal Resources, Reserves and Concession





| | TIA | MDB | Total |
|-----------------------|-------|-------|-------|
| Coal Reserves (MT) | | | |
| Proved Reserves | 13 | 7 | 20 |
| Probable Reserves | 39 | 162 | 201 |
| Total Reserves | 52 | 169 | 221 |
| Coal Resources | | | |
| Measured | 32 | 18 | 50 |
| Indicated | 39 | 289 | 328 |
| Inferred | 35 | 148 | 183 |
| Total | 106 | 455 | 561 |
| Concession (Ha) | 3,074 | 4,629 | 7,703 |

^{*} Based on Joint Ore Report Committee JORC Report

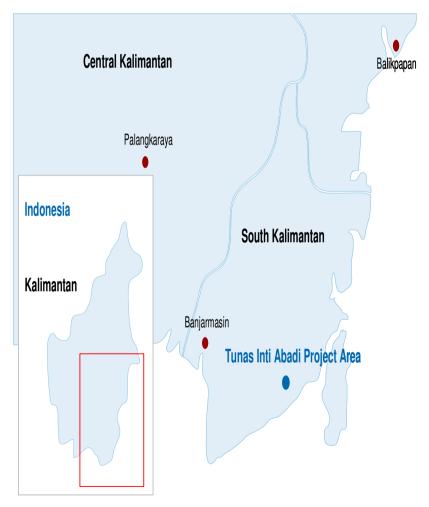


TIA Site Layout – Concession Area

PT Tunas Inti Abadi

- TIA was acquired in Dec 2007, commenced commercial production in Aug 2009 and coal sales in Oct 2009
- Coal mining is contracted to ABM subsidiary, CK
 - 25 km from pit to port at Bunati
 - 26 km from port to anchorage point at Muara Satui
 - 8,000 ton barge loading capacity at jetty
 - 120,000 tons temporary pile facility at the mining pit
 - Logistic advantages: Close to the Ocean

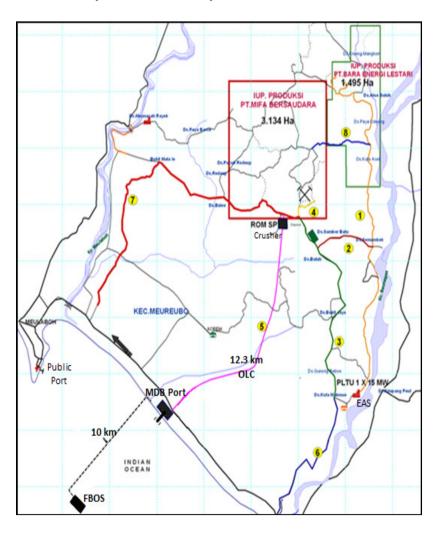
TIA Site (South Kalimantan Province)





MDB Site Layout – Concession Area

MDB Site (Aceh Province)



PT Media Djaya Bersama

- 70% ownership in MDB
- To begin coal production in 2012 by using existing infrastructure and begin construction of own infrastructure in 2012
- Intends to sell coal to Indian power plants for blending
- Logistic advantages: Close to the
 Ocean 12.3 km pit to port
- Plan to build land conveyer belt for logistic

Concession Breakdown and Coal Characteristic

Coal Characteristics

| | TIA | MDB |
|-----------------------|---------------|---------------|
| Calorific Value (Adb) | 5,370 kcal/kg | 5,310 kcal/kg |
| Caloric Value (GAR) | 3,960 kcal/kg | 3,440 kcal/kg |
| Total Moisture (AR) | 37.4% | 43.8% |
| Ash Content (Adb) | 5.7% | 4.6% |
| Sulfur (Adb) | 0.15% | 0.16% |

Concession Breakdown

| Entity | Concession Holding Company | Type of Concession | Location | Current Concession Area (ha) | Expiry Date of Current Phase |
|--------|-------------------------------|-----------------------|------------------|------------------------------------|------------------------------------|
| TIA | TIA | IUP ⁽¹⁾ | South Kalimantan | 2,355 | Mar 16, 2021 |
| TIA | TIA | IUP ⁽¹⁾ | South Kalimantan | 719 | Mar 5, 2021 |
| BEL | BEL | IUP ⁽¹⁾ | Aceh | 1,495 | Sep 26, 2017 |
| Mifa | Mifa | IUP ⁽¹⁾ | Aceh | 3,134 | Apr 13, 2025 |



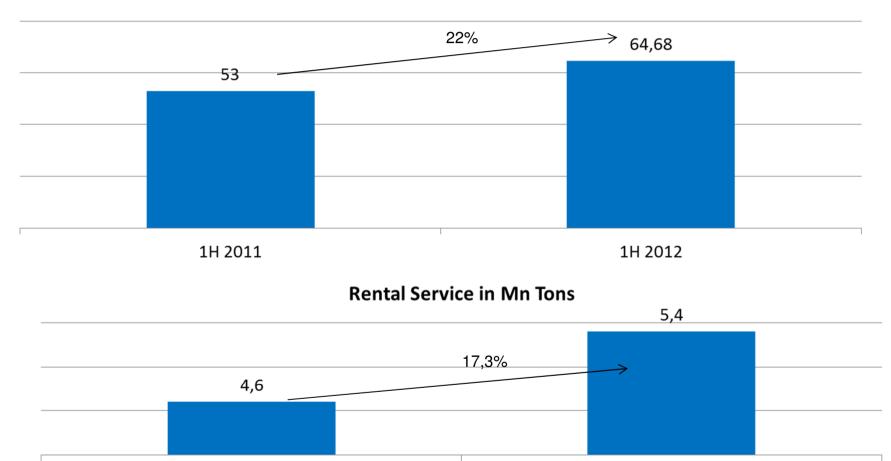
CK's Operational Highlights



Overburden and Rental Services 1H 2012

1H 2011

Overburden Removal Mn Bcm

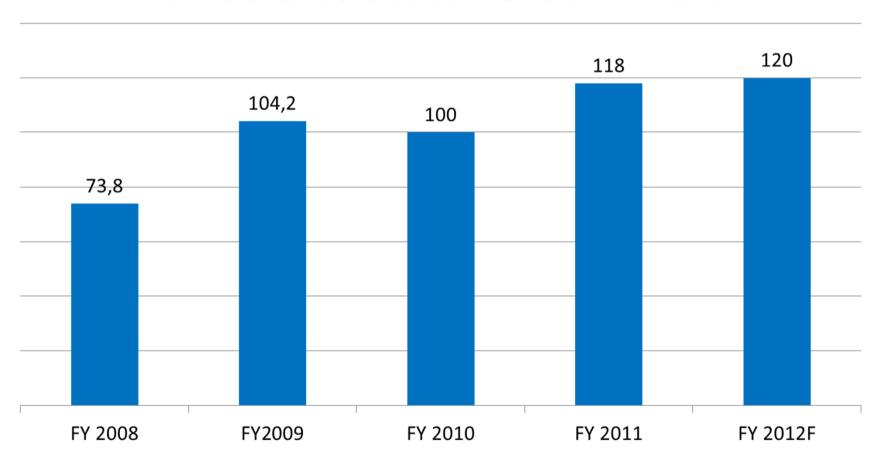




1H 2012

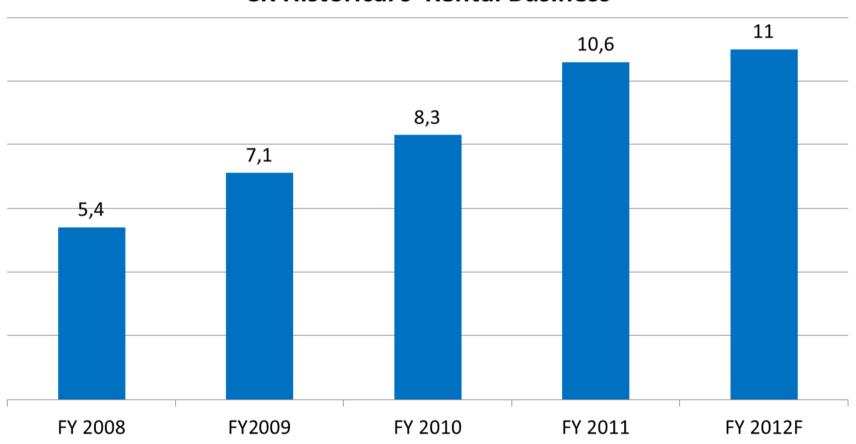
CK Overburden 2008-2011

CK Historical's Overburden Removal in mn tons



CK Rental Services' Historical 2008-2011

CK Historical's Rental Business



Current Customers & Backlog

Operating Agreements as of June 30, 2012

| | Client | Mining Project Sites | Expected Contract Duration | Backlog (bcm/ton) |
|---|----------------------------|--|---------------------------------|----------------------|
| 1 | Mahakan Sumber Jaya | Separi, East Kalimantan | Jun 2004 – Sep 2015 | 102 / 10 |
| 2 | Kaltim Batu Manunggal | Sanga-sanga East Kalimantan | Mar 2005 – Project Completed | 2 / - |
| 3 | Multi Harapan Utama | Jonggong, East Kalimantan | Nov, 2007 – Oct v2015 | 97 / 7 |
| 4 | Tunasi Inti Abadi (TIA) | Satui and Kusan Hulu, Tanah Bumbu, East Kalimantan | April, 2009 – Jul 2020 | 142 / 25 |
| 5 | Arutmin Indonesia | Batulicin, South Kalimantan | 2003- life mine | 36 / 4 |
| 6 | Titan Wijaya | Tanjung Dalam Village,Bengkulu Province | Mar 11- Mar 2017 | 106 / - |
| 7 | Riau Baraharum | Siambul, Riau | Feb 2012-Feb 2012 | 116 / - |
| 8 | Rinajani Ketanegara | Loan Janan, Eadt Kalimantan | Jun 2012-Jun 2017 | 77/- |
| | Total | | | 678 / 46 |







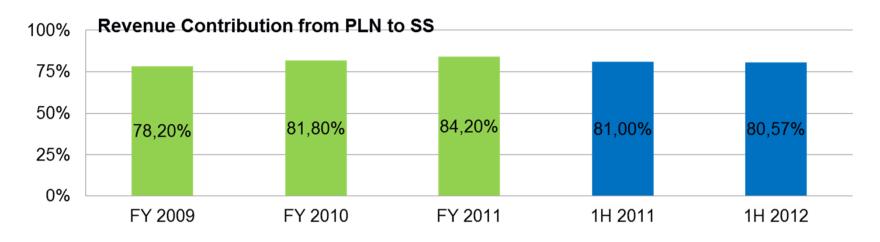
CK's Type of Heavy Equipment & Average Age

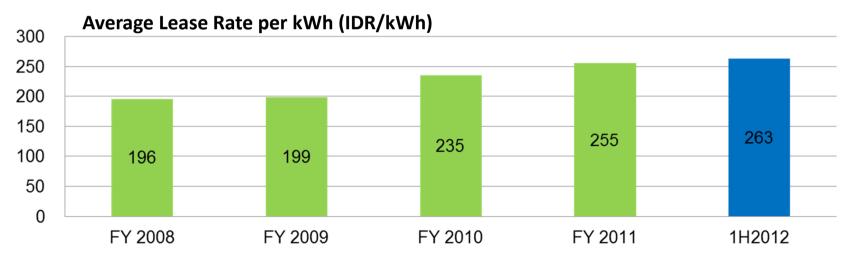
| Type of equipment Jun 30, 2012 | Capacity | Number of units | Average age (in years) |
|--------------------------------|----------------|-----------------|------------------------|
| Excavator | 250 - 350 tons | 15 | 6 |
| | 20 - 100 tons | 108 | 1.9 |
| Truck | 30 - 100 tons | 336 | 3.7 |
| Dozer | | 88 | 2.2 |
| Grader | 14 - 16 feet | 48 | 2.5 |
| Wheel loader | | 8 | 2.6 |
| Compactor | | 13 | 6.5 |
| Drill machine | | 1 | 7 |
| Total | | 617 | |

PT Sumber Daya Sewatama (SS) – Power Solutions



Revenue By Division and Key Customers





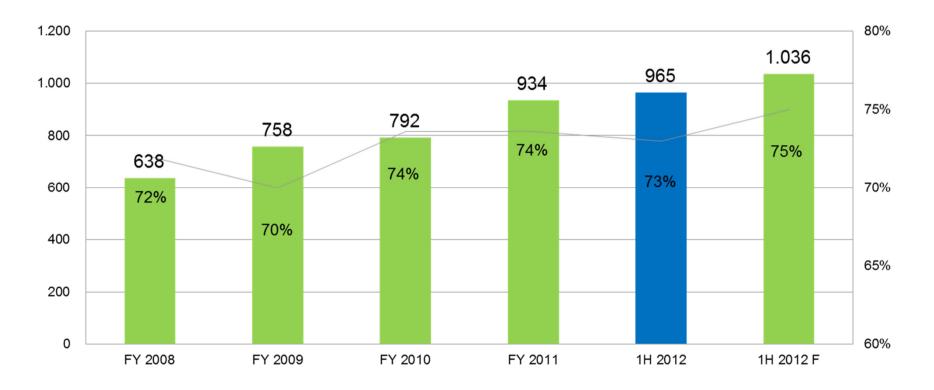


Diesel Genset is the majority of Generators

| Model | Number of Units as of June 30, 2012 | Capacity (kW) | Average Useful Life (Yrs) ⁽²⁾ | Average Age as of Mar 31, 2012 (Yrs) |
|--------------------------|-------------------------------------|------------------|--|--|
| Diesel Generator Sets | 832 | 956,338 | 10 | 6 |
| Gas Generator Sets | 5 | 8,662 | 15 | 2 |
| Total | 887 | 965,000 | | |

Electricity Generations Capacity & Lease Rate

Electricity Generator Capacity and Average – Utilization Rate in MW



Electricity Generation Capacity

—Average Utilization Rate



PT. Sanggar Sarana Baja (SSB) – Engineering Services

Business Overview

Transport
Equipment Division

Designing, manufacturing and distributing products for transportation and material handling business

Site Services
Division

On-site repair, process plant maintenance and construction services

Fabrication Division

Design and manufacture of process equipment, general fabrication, site construction and installation solutions

Re-Manufacturing Division

Salvaging, remanufacturing and manufacturing of heavy equipment core components

PT. Sanggar Sarana Baja (SSB) – Engineering Services






PT. Cipta Krida Bahari (CKB) – Integrated Logistic

Business Overview

- Integrated logistics provider offering freight forwarding, project logistics, industrial / offshore and coal logistics shipping, warehouse and shorebase management services
 - Freight forwarding services: Integrated logistics services via owner and third party operated freight services
 - Project logistics: Transportation of over weight and over size cargo (heavy equipment, machines and engines)
 - Energy related logistics: Industrial, offshore and coal logistics shipping and warehouse and shorebase management services
- PT Baruna Dirga Dharma (BDD) is our coal logistic.
- Provides through CKB and a third-party sub-contractor, barging services to TIA as a part of its coal logistics chain
- —ISO 9001: 2008 and OHSAS 18001: 2007

PT. Cipta Krida Bahari (CKB) – Integrated Logistic

Tug and Barges



Wharehouse







moo.smstsevni-mds.www

Gedung TMT 1, 18th Fl, Suite 1802 Jl Cilandak KKO No.1 Jakarta 12560 - Indonesia

Contact Rela

Investor Relations Errinto Pardede

Tel:6221-2997-6767 Ext.1874

Fax: 6221-2997-6768

Email: errinto.pardede@abm-Investama.co.id

<u>lism3 : ir@abm-investama.co.id</u>

Website: www.abm-investama.com

A member of Tiara Marga Trakindo Group

THANK YOU